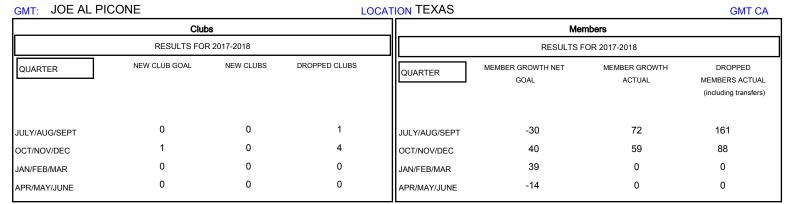
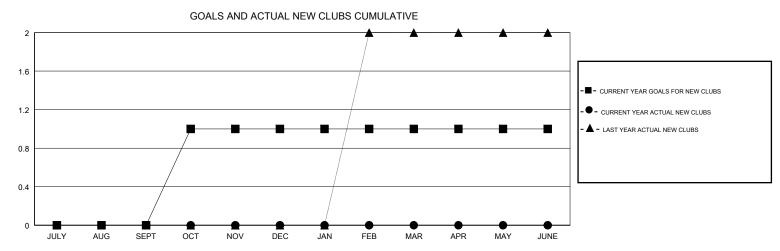


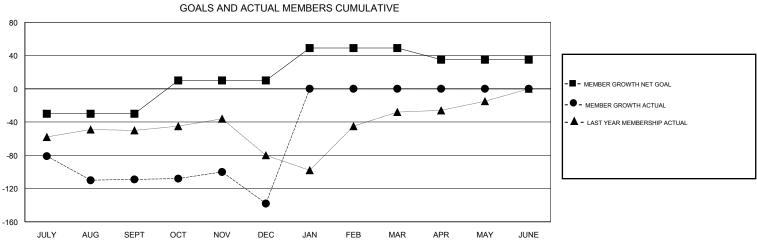
MONTHLY MEMBERSHIP PROGRESS REPORT

District 2 X1

Results as of: 12/31/2017







DROPPED CLUBS: 5 DROPPED MEMBERS		32 CLUBS OF 62 ADDED 1 OR MORE NEW MEMBERS	GENDER DISTRIBUTION MALE 1,167 (67.38%) FEMALE 565 (32.62%) Women Percentage Fiscal Year Goal: 40%	
DECEASED	10	CLICK HERE FOR CUMULATIVE MEMBERSHIP DATA	TOTAL FAMILY UNIT MEMBERS	295
CLUB CANCELLED	18			450
OTHER	221		FAMILY MEMBERS PAYING HALF DUES	153
TOTAL	249			